

## Full Spectrum Profiling<sup>TM</sup> Flow Cytometry with the Cytek Aurora

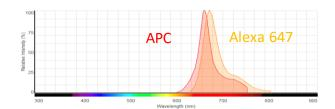
Seminar by Theresa Persiani, Techincal Sales Rep Cytek Biosciences

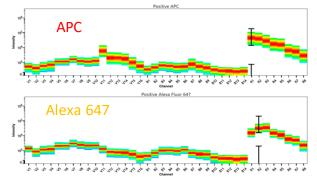



www.cytekbio.com

Cytek Biosciences is pleased to offer the <u>Cytek</u> <u>Aurora System</u>. This novel flow cytometer expands the breadth of applications that are currently available on conventional cytometers. The system incorporates a new technology that maximizes the benefits of spectral flow cytometry. Please join us for a seminar where the following topics will be discussed:

- Why do spectral flow cytometry?
- Main differences between conventional and high-resolution spectral flow cytometry
- How to achieve high resolution spectral flow cytometry
- Instrument setup considerations
- Fluorochrome options
- Panel design considerations
- Multicolor data examples







Gated on lymphocytes

Spectral cytometry allows you to run challenging fluorochrome combinations together

September 7th 2-4PM LCCC Pagano Conference Room